Witra Maxx[®]

Ultra-Premium, Custom-Made Windows

UltraMaxx

The Perfect Window . . .
Inside and Out.



The perfect window with endless beauty, strength and energy savings.













Definity™ Vinyl Technology

The heart of the UltraMaxx platform is Definity vinyl. This advanced vinyl compound is rugged, durable and virtually maintenance-free. The material's low thermal conductivity makes it the perfect choice for window manufacturing.

EliteWeld™Fusion Welding

Every corner of the UltraMaxx Window features EliteWeld fusion welding, a technologically-advanced method of construction that delivers superior strength. The EliteWeld method



produces fullcontact welding points and does not require below-the-face flash clean up

Intercept[®] Spacer System

The Intercept Spacer System features a unique, one-piece U-channel design that creates an effective thermal barrier to help reduce conducted heat loss through the window. Its sealed, one-piece design makes Intercept spacers stronger and better at retaining insulating gas than many conventional designs. Intercept spacers are so energy-efficient that they keep the edges of the window glass warmer, so your home feels more comfortable in the winter.

Weather Edge™ Full-Capture Sill

Our double-hung windows feature a WeatherEdge full-capture sill. This classic sill design lends a subtle touch of traditional charm while channeling water to the exterior - keeping your windows free from accumulation of water and debris.

UltraMaxx Double-Hung, Sliding, and Casement Windows feature a mainframe design that helps the UltraMaxx Window accommodate various installation methods and architectural styles.

Constant Force Balance System

> Our double-hung window units feature the stainless steel Constant Force balance system. This system ensures smooth and easy sash opening and closing, and has been rigorously tested for decades of operation. So rigorous in fact, that this balance system has been tested to nearly 6,000 cycles (one cycle is the equivalent of opening and closing the sash), far exceeding the industry standard of 4,000 cycles.

Triton™Locking System

All UltraMaxx Double-Hung and Sliding Windows feature the Triton Locking



System. Located at the meeting rails this heavy-duty cam lock and keeper fit tightly together when

fully engaged for added security. The Triton Locking System also forces the interlock at the meeting rails of both sashes to close tightly which helps to prevent air infiltration. Double locks are standard on all windows 25" or wider.

SteelForce™ Reinforcement

The SteelForce steel reinforcement is installed in every UltraMaxx Double-Hung and Sliding Window. This heavy-duty steel extrusion is placed within the sashes




at the meeting rails to ensure extra protection critical and often

CommandPlus™ Hardware

Our casement and awning windows feature CommandPlus operating hardware. This heavy-duty hardware provides maximum strength for lifelong ease of operation, along with a corrosion-proof finish that is guaranteed for life.





Go Green


Exceptionally energy-smart and weathertight, Alside Windows not only reduce fuel consumption needed to heat and cool homes, they also boast a long service life and achieve optimal material use and minimal waste in production. Virtually all in-plant vinyl scrap is recycled into other useful products, further reducing the environmental impact of waste. Vinyl windows also are eco-friendly because vinyl resin is derived largely from common salt – a sustainable and abundant natural resource!

¹Source: A Clear View – Vinyl Windows and the Environment American Architectural Manufacturers Association (AAMA) & The Vinyl Institute (VI).

Ask Us About Tax Credits!

Take advantage of temporary tax credit incentives.

Ask your Alside Sales Representative for more information about energy tax credits* and visit www.energystar.gov or www.dsireusa.org for details. DSIRE is a comprehensive source of information on federal, state, local and utility incentives and policies that promote renewable energy and energy efficiency.



USGBC and related logo is a trademark owned by the U.S. Green Building Council and is used by permission.





Enjoy greater comfort and lower energy bills.

No matter where you live, it costs money to stay comfortable. In the summer, you pay to keep heat out of your home; in the winter, you pay to keep it in. That's when ordinary windows become a costly problem. They do little to stop the gain – or loss – of heat. That's why UltraMaxx Fusion-Welded Vinyl Windows are such a great investment. They incorporate more than a dozen advanced design features that effectively block the flow of heat, saving you money and keeping you comfortable, season after season.

UltraMaxx's outstanding performance starts with innovatively engineered components that provide the basis for superior energy savings.

The multi-chamber design of the UltraMaxx Window helps trap dead air to produce an effective insulating barrier, while fusion-welded frame and sashes provide superior structural strength and create a permanent barrier against air and moisture infiltration.

A special multi-layer weatherstripping and a superior sash interlock system offer additional barriers to air infiltration, adding up to greater energy savings and lower utility bills.

UltraMaxx's Intercept® Warm-Edge Spacer System with high-efficiency insulated glass creates an effective barrier that helps to prevent heat loss during winter and heat gain during the hot summer

Premium raw materials form the extrathick walls of UltraMaxx's sturdy frame and sashes, and the quality construction ensures that they won't rot, swell, split, corrode or pit. It's tough, durable and other than an occasional washing, requires minimal maintenance.

To ensure easy opening and closing of the UltraMaxx Window, the constant force balance system and heavy-duty operating hardware will continue to operate perfectly, even after decades of regular use. A full-capture sill enhances protection from the elements while maintaining the timeless detailed appearance characteristic of double-hung windows. Beveled mainframe on double-hung, sliding and casement windows provide a finished appearance complementing every home's style.

Experience you can trust.

When you buy UltraMaxx Windows, you know you're getting more than just a frame, sashes and glass. You're getting the knowledge and technical skills of Alside's Product Development Group - experts with a proven track record designing, building and testing superior, energy-efficient windows. These specialists know that to build the best windows, you have to start with the best materials and components. Their experience is your assurance of total satisfaction.



- 1. Vinyl frame and sashes will never chip, peel, crack or warp. Made with premium raw materials, the vinyl color is formulated throughout so the beautiful luster lasts.
- Multi-chambered sash and mainframe create insulating air spaces for thermal efficiency.
- 3. Quad 4 weatherstripping at the header and sill adds greater protection from the elements.
- 4. Insulated glass unit featuring double-strength glass with optimal air space improves year-round performance.
- 5. PPG Intercept Warm-Edge Spacer System maximizes thermal efficiency and the life of the insulated glass unit.
- 6. Interlock at sash meeting rails creates a super-tight seal against air infiltration, providing security, comfort and well-being.
- 7. Steel reinforcement adds strength at the meeting rails.
- 8. Drop-in glazing provides energy efficiency as well as interior aesthetic appeal.
- 9. Full-capture sill enhances protection from the elements.
- 10. Hidden screen track for clean lines and added beauty.
- 11. Exclusive triple lift rails provide strength and stability for easy operation.

Plus these additional advanced design features:

- Fusion-welded frame and sashes add strength and rigidity.
- Dual vent stops provide a limited and secure opening of the window for ventilation.
- Full balance covers help protect against air infiltration while adding a finished look to the window frame.
- Constant force balance system eliminates sash cords, weights and pulleys, and provides easy fingertip
- Tilt-in top and bottom sashes make cleaning safe and easy from inside
- Triple-barrier weatherstripping between the sash and jamb for superior protection from air and water infiltration.
- Full or half fiberglass screens provide ventilation while keeping insects out.2

The Alside Lifetime Limited Warranty

UltraMaxx Windows are made by Alside, a recognized leader in product innovation, manufacturing excellence and uncompromising quality control.

> count on, from the day your windows are installed until the day you sell your home. And to make your buying decision easier, Alside backs all UltraMaxx Windows with a Lifetime Limited Warranty[†]. . . one of the strongest in the industry.

That's a reputation you can

ClimaTech...your solution for increased window performance.

Our optional ClimaTech insulated glass package combines multi-layered low-emissivity (Low-E) glass, argon gas** and the PPG Intercept Warm-Edge Spacer System. ClimaTech is up to 40% more energy-efficient than single or clear insulated glass systems.

UltraMaxx Windows with ClimaTech exceed the performance requirements set forth by the U.S. Department of Energy in conjunction with the National Fenestration Rating Council (NFRC) test criteria.

One of the most critical NFRC tests measures the rate of heat loss through a window or door (U-Factor). The lower the U-Factor, the better the product is at resisting heat flow, which results in a product with a greater insulating value.

UltraMaxx Double-Hung Glass Performance Comparison³ U-Factor SHGC

Clear Glass	0.45	0.54
ClimaTech	0.30	0.28
ClimaTech ThermD	0.29	0.28
ClimaTech Elite	0.29	0.20
ClimaTech TG2	0.23	0.24
ClimaTech TG2 ThermD	0.22	0.24

³Whole window values.


Another critical NFRC test is for Solar Heat Gain Coefficient (SHGC). This procedure measures how well a product blocks heat caused by sunlight. Again, the lower the number, the less solar heat the window transmits into the home. The above chart clearly shows how the performance of UltraMaxx Windows can be enhanced with the addition of various ClimaTech insulated glass packages.



Low-E glass filters long-wave radiation from the sun. This reduces solar heat gain from the summer sun, helping to keep your home cooler.



Low-E glass takes on a new duty in winter months. It lets warm solar rays into your home, while preventing indoor heat from escaping.



Performance Options

Make your home an energy miser. It's easy!

For maximum energy savings, upgrade your UltraMaxx Windows with a ClimaTech insulating glass package, featuring Low-E glass, argon gas and the PPG Intercept Warm-Edge Spacer System. The superior thermal performance of this insulating glass unit can help lower your energy costs while further reducing the consumption of fossil fuels. Many ClimaTech insulating glass packages meet the latest ENERGY STAR® requirements.

What makes the ClimaTech insulated glass package so effective?

Since 80% of a window is glass, substantial heating and cooling savings come from improved glass performance.

- Our combination of UV-filtering Low-E glass, argon gas and the Intercept Warm-Edge Spacer System dramatically enhances energy efficiency. Together they can cut the damaging effects of the sun, which can lead to the fading of carpets, curtains and furniture, by an additional 72% over clear insulated glass units.
- In winter, a warmer glass temperature is maintained, increasing the R-Value by up to an additional 104%.
- In summer, up to a 49% reduction in solar heat gain helps reduce airconditioning costs.



Alside offers a variety of ENERGY STAR qualified products. Consult your window professional for the optimal glass package required for your home and climate zone.

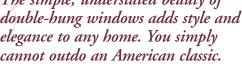
²Full screens are standard on exterior color-finished windows.

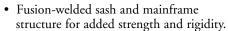
Sliding Windows

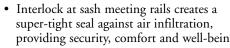


The simple, understated beauty of double-hung windows adds style and elegance to any home. You simply cannot outdo an American classic.

- super-tight seal against air infiltration, providing security, comfort and well-being.
- Exclusive triple lift rails provide strength and stability for easy operation.
- as well as interior aesthetic appeal.
- Triple-barrier weatherstripping for superior protection from air and water infiltration.
- sash cords, weights and pulleys and provides easy fingertip operation.
- Hidden screen track for clean lines and added beauty.







- Drop-in glazing provides energy efficiency
- Constant force balance system eliminates



• Fusion-welded sash and mainframe structure for increased strength and rigidity.

- Tough, extra-thick extrusion walls provide the ultimate in welding strength.
- Hidden screen track produces clean lines and added beauty.
- Double-barrier weatherstripping for superior protection from air and water infiltration.
- Nylon-encased dual brass roller system.
- Theft deterrent locks.



Each sliding window operating sash

features two sets of solid-brass tandem

rollers to ensure smooth, effortless

Swing & Clean Sliding Windows

Cleaning is a snap. Simply unlock the control latch and swing inward. You'll never have to remove any of the sashes to clean the exterior glass.

Note: Swing & Clean is an option and does not come standard on sliding windows.

system (center). Recessed tilt latches (right).

Multi-chambered frame and sash (left). Heavy-duty cam action locking

Awning Windows





A low-profile, single-lever locking handle adds to the ease of operation (left). Sturdy stainless steel hinge system for years of trouble-free opening and closing (center). Functional and stylish, this sleek fold-away crank handle won't get caught up in blinds or curtains (right).

Casement windows are both beautiful and versatile, making them easy to use in any room

- the appearance of a larger glass area with an attractive slimline look.
- Step-down frame with compression-type inner bulb seal provides a tight seal during inclement weather.
- State-of-the-art hinge system offers multi-directional ventilation and allows sash cleaning from inside the home.
- Positive crank mechanism allows easy operation when opening and closing the sash.
- Multi-point locking system ensures a tight fit and added security.
- Multiple lite configurations available in a single mainframe.

Create an elegant interior and exterior design for your home with easy-to-operate awning windows.

- Beveled exterior sash design gives the window the appearance of a larger glass area with an attractive slimline look.
- Heavy-duty, state-of-the-art hinge system provides easy operation from inside the home.
- A dual locking system on each side of the window.
- Multiple lite configurations available in a single mainframe.
- Combine awning and fixed-lite windows to add striking beauty and increased visibility.





Dual locking system seals window tightly.

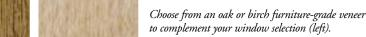


Garden Windows

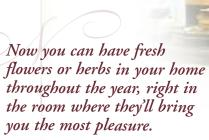
Bay and bow windows let you change the basic architectural look of your home – inside and out. They open up rooms, making them seem larger and brighter.

- 11/4" furniture grade veneer is standard in the construction of head, seatboard and jambs.
- Head and seatboard is available in oak or birch veneer finishes and are ready for painting or staining.^{††}
- 3" pre-insulated seatboard option means a more comfortable home and helps increase energy savings.
- Slimline reinforced mullion design provides superior strength and support for the selected components.
- Bay and bow windows are available in white or beige with optional soft maple, rich maple, light oak, dark oak, foxwood or cherry woodgrain interior finishes.
- Exterior roof system available with optional copper or painted aluminum roof clad kits.









- strength and stability.
- Top sloped insulating glass panel is tempered for improved safety
- weather protection.



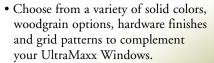
Sliding Patio Doors




Sliding Patio Door Collection

- Contemporary, Classic, French -

- Mainframe and sash feature a double-wall design and multi-chambered construction for added strength.
- Dual internal/external weatherstripping on the sash ensures optimal energy efficiency.
- Precision-engineered tandem roller system ensures easy and quiet door operation.
- Heavy-duty extruded aluminum screen features four adjustable rollers for smooth gliding.
- Available in 2-, 3-, and 4-panel configurations.







FrameWorks® Color Collection

Colors and Finishes

UltraMaxx Windows are available in a wide array of beautiful colors and natural-looking wood finishes to lend style and refinement to your home - both inside and out.

Interior Choices

With subtle sophistication, FrameWorks interior finishes convey a warm and welcoming ambiance while beautifully reflecting your personal taste. Interior selections include White and Beige, as well as laminate woodgrains in White, Soft Maple, Rich Maple, Light Oak, Dark Oak, Foxwood and Cherry.

Exterior Choices

Whether you prefer windows that command attention or beautifully blend in, FrameWorks exterior colors let you customize the appearance of your home with refined style. Exterior choices include White and Beige, as well as special finishes in Architectural Bronze, Hudson Khaki, Desert Clay, English Red, Forest Green, American Terra and Castle Gray.

FRAMEWORKS[®]

Ultra-premium exterior colors are achieved with a cutting-edge polyurethane coating technology incorporating heat-reflective pigments to ensure a remarkable strong, faderesistant and highly weatherable finish that's easy to clean.









Rich Maple












Cherry

Light Oak Dark Oak























Hudson Khaki

American Terra

Castle Gray

 $White^{Y}$

¥¥ White woodgrain is available with a beige base only.

Note: White and Beige windows will have matching interior hardware. Windows ordered with a Light Oak, Dark Oak, Soft Maple or Rich Maple interior will receive Pontiac Gold hardware. Windows ordered with a Cherry or Foxwood interior will receive Brown hardware

Your Assurance of Quality



The American Architectural Manufacturers Association is internationally recognized for the development of stringent

performance standards. Every window and door that boasts AAMA certification undergoes extensive independent testing for resistance to water leakage, air pressure, and impact.



The American Society for Testing and Materials (ASTM) is a non-profit organization that provides a forum for the development

and publication of voluntary consensus standards for materials, products, systems and services. ASTM standards serve as a basis for manufacturing, procurement and regulatory activities.



The National Fenestration Rating Council (NFRC) establishes test criteria that set the standard for performance ratings for CERTIFIED manufacturers of window and

door products. The primary goal of the NFRC is to provide accurate information on the energy performance of these products.

Decorative Options

Grid Options

Designer grids lend an added measure of style and dimension to your windows. All grids are enclosed within the insulated glass unit for easy cleaning. Choose from our selection of beautiful grid profiles and patterns to design the ideal window for your home:

Classic Grids – available in Colonial, Diamond, Craftsman, Prairie and Double Prairie patterns

Contoured Grids - available in Colonial, Prairie and Double Prairie patterns

Gold Tone Brass Grids - available in Prairie and Double Prairie patterns

Narrow Brass Grids - available in a Colonial pattern

*Available in operating and fixed-lite casements.

Grid Patterns:










Grid Profiles:

Colonial



V-Grooved Cut Glass

Add a cut or polished V-grooved glass pattern to your window for the perfect touch of elegance.



Colonial











StarCrest II StarCrest III

Authentic Beveled-Leaded Glass

These options add personality and curb appeal to any home. All leaded glass is crafted using hand-cut glass, crystal bevel clusters, and handsoldered camings. Available in four attractive glass styles to suit your architectural décor. Select a caming metal to match your taste - brass, pewter, or lead.







Hanna



Vicksburg

Double Prairie





Alside partners with objective, third-party organizations that continuously test our products and verify that we meet the highest standards of performance, quality and safety.

The Insulating Glass Certification Council (IGCC) **IGCC** is a non-profit organization jointly established in 1977 CLHUI I COMPARICAL by manufacturers, consumers, specifiers, and others concerned with the quality and performance of insulating glass units. IGCC sponsors and directs an independent, true third-party certification program. Periodic accelerated laboratory tests, per American Society for Testing and Materials (ASTM) specifications, and unannounced plant quality audits and inspections assure the quality and performance of sealed insulating glass products.



The advanced components and design used in UltraMaxx Windows exceed all criteria required by the ENERGY STAR program. The ENERGY STAR program is a joint venture between the U.S. Environmental Protection Agency (EPA) and the U.S. Department

of Energy (U.S. DOE) designed to encourage homeowners to purchase energy-efficient products. Using less energy in our homes reduces the amount of CO₂ emissions released into the atmosphere from burning fossil fuels such as coal, oil and natural gas.

16 17